# Youth Charter

# Team GB Racial Equality: Sydney 2000 to Tokyo 2020

Summary Report





Sport, Arts, Culture and Digital Technology... Social and Human Development for Life...











# **TEAM GB RACIAL EQUALITY - SYDNEY 2000 TO TOKYO 2020...**

The Youth Charter reveals its response to the racial inequality concerns raised by Sport England's Board Member, Chris Grant, who challenged the historic Team GB medal haul successes as being <u>"to white and suburban"</u> with "massive underrepresentation" of the UK's diverse social and cultural communities.

The YC 2020 Racial Equality Summary Report attempts to provide data analysis on this issue and highlight the policy strategies with the recent Government announcement of a £232m investment to support Team GB Olympic and Paralympic athletes to Paris 2024. Prime Minister Boris Johnson said:

"Team GB showed us the very best of this country in Tokyo - demonstrating sportsmanship, hard work and record-breaking performances.

From the pool to the track to the velodrome, our Olympians gave us so many reasons to be proud, and to celebrate their extraordinary success.

This increased funding will support Team GB to deliver their best possible performances in three years time in Paris."

The <u>Youth Charter</u> has completed a longitudinal analysis of Team GB Athletes from Sydney 2000 to Tokyo 2020, which covers the post-Atlanta 1996 period and £1.116billion of public investment from the National Lottery and the Treasury, with another £232million to be invested for the Paris 2024 funding cycle, which will see a **43% increase** in UK Sport funding from £54million per year to £77.4million per year.

During this period (1997 to 2021), socio-economic inequalities, including in education, health and racial disparities, have persisted and/or increased in the UK. The additional socio-economic sport and physical activity inequalities have been exposed by the unequal impact of the Covid pandemic on our most disadvantaged and deprived communities in the UK, and the pandemic has further increased the overall education attainment gaps between the state and independent education systems. Which begs the question:

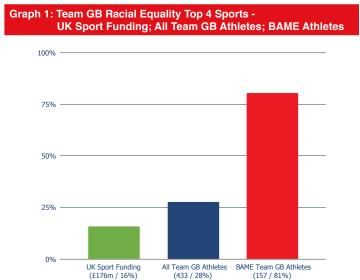
#### • How many Team GB Athletes attended independent secondary schools?

The <u>Youth Charter</u> has data for this from previous Olympics and will attempt to find some answers for Tokyo 2020 but this should be freely available and part of UK Sport's public funding criteria to promote transparency.

With regard to Racial Equality, the Youth Charter found there were **195 (12.5%) BAME Athletes** out of the 1,562 Team GB Athletes who have competed at the Olympics from Sydney 2000 to Tokyo 2020.

Of this **81% of the Team GB BAME Athletes** were in 4 Olympic Squads:

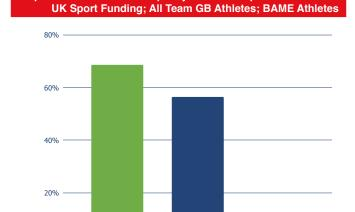
- Athletics 56% (109) of Team GB BAME Athletes
- Boxing 9.7% (13) of Team GB BAME Athletes
- Football 9.2% (18) of Team GB BAME Athletes
- Basketball 5.6% (11) of Team GB BAME Athletes



Whilst **15** (**50%**) of the Team GB Olympic Squads had **0% to 2% BAME Athletes**. These 15 Team GB Olympic Squads had only **5 BAME Athletes** out of 880 Athletes at Sydney 2000 to Tokyo 2020. These 15 Team GB Olympic Squads had **56% of All Team GB Athletes** but just **2.6% of Team GB BAME Athletes**.

However, UK Sport has provided £767million (69%) of the £1.116billion public investment to these 15 sports between 1997 to 2021. This includes:

• Cycling	£117million UK Sport Funding	2 (2.3%) BAME Athletes out of 88 Athletes
<ul><li>Aquatics</li></ul>	£138million UK Sport Funding	2 (0.9%) BAME Athletes out of 228 Athletes
<ul><li>Rowing</li></ul>	£131million UK Sport Funding	1 (0.6%) BAME Athletes out of 163 Athletes
<ul><li>Equestrian</li></ul>	£63million UK Sport Funding	<b>0 BAME Athletes</b> out of 40 Athletes
<ul><li>Canoeing</li></ul>	£59million UK Sport Funding	<b>0 BAME Athletes</b> out of 44 Athletes
<ul><li>Sailing</li></ul>	£106million UK Sport Funding	<b>0 BAME Athletes</b> out of 59 Athletes



All Team GB Athletes BAME Team GB Athletes

(5 / 3%)

(880 / 56%)

Graph 2: Team GB Racial Equality Botton 15 Sports -

UK Sport Funding

(£767m / 69%)

The Youth Charter has established a rating system for the "Potential for **Social Impact** of Olympic Sports", which includes four areas:

- 1. Physical Literacy / Active Lifestyle
- 2. Life Skills / Active Lifestyle
- 3. Social Skills
- 4. Accessibility

Area	Factors
Physical Literacy /	Sport and Physical Activity participation is shaped by early childhood experiences and the development of physical literacy
Active Lifestyle	Gymnastics provides the most basic form of developing physical literacy in early childhood.
Life Skills /	Running, swimming and self-defence are all life skills which can help save lives and develop active lifestyles.
Active Lifestyle	Cycling is a life skill that can improve personal health and the environment.
Social Skills	Basic interaction, communication, team building and conflict resolution skills can all be developed through participation in competitive and team sports.
Accessibility	The access to equipment and facilities will ultimately determine opportunities to participate in sport and physical activity.

Out of the 15 Team GB Sports with the least number of BAME Athletes 8 have a **Low** potential for Social Impact. The Youth Charter calls on UK Sport, along with Sport England, Sport Wales, Sport Scotland and Sport Northern Ireland, to ensure public investment in sport includes Potential for **Social Impact** as a key criteria for funding.

Combat Sports have a **Very High** potential for **Social Impact**. Boxing has had the best BAME Athlete (46%) representation of all the Team GB Squads and providing 9.7% of all Team GB BAME Athletes between Sydney 2000 and Tokyo 2020. However, for Wrestling Team GB has only entered two athletes between Sydney 2000 and Tokyo 2020 and both of these athletes were not born and did not grow up in the UK. And as Karate debuted at Tokyo 2020 Team GB did not enter any athletes in this competition.

The Youth Charter has called on all Combat Sports to work in partnership with other sports to provide alternative outlets for our disaffected, disenfranchised and disillusioned young people, to channel their aggression into a focussed and disciplined way of life, as part our #Fight4theStreets...

Table 2: Potential for Social Impact Classification of Olympic Sports/Disciplines								
Very High (Very Accessible)	High (Accessible)	Medium (Difficult to Access)	Low (Very Difficult to Access)					
Athletics	Badminton	Aquatics	Archery					
Aquatics (Swimming)	Baseball/Softball	(Water Polo / Diving /	Beach Volleyball					
Basketball	Cycling	Synchronised Swimming)	Canoeing					
Boxing	(BMX/Road/ Mountain)	Fencing	Cycling (Track)					
Gymnastics	Table Tennis	Golf	Equestrian					
(Artistic / Rhythmic)	Skateboarding	Gymnastics	Modern Pentathlon					
Handball	Table Tennis	(Specialist Equipment /	Rowing					
Hockey	Tennis	Trampoline)	Sailing					
Judo		Weightlifting	Shooting					
Karate			Sport Climbing					
Rugby			Surfing					
Soccer			Triathlon					
Taekwondo								
Volleyball								
Wrestling								

# £1.116billion

Sydney 2000 to Tokyo 2020:

UK Sport funding 1997 to 2021

**1,562** Athletes

**195 (12.5%)** BAME Athletes

**81%** of BAME Athletes in Athletics (55.9%),

Boxing (9.7%), Football (9.2%) and Basketball (5.6%)





15 (50%) Team GB Olympic Squads had 0% to 2% (5)

BAME Athletes out of 880 (59% of all athletes) and

**£767million (69%)** of UK Sport's Funding 1997 to 2021.





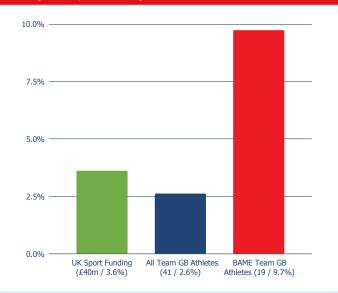
Tab	Tabel 3: Team GB Athlete Racial Equality for Sydney 2000 to Tokyo 2020										
Team GB Olympic		UK Sport   Social Impact		Medals		Number of			Racial Equ	ality	
	Squads	(£million)	Potential	Gold	Silver	Bronze	Athletes	White	BAME	% BAME	%Team GB BAME
1	Boxing	£40.40	Very High	8	5	6	41	22	19	46.3%	9.7%
2	Basketball	£12.29	Very High	0	0	0	24	13	11	45.8%	5.6%
3	Athletics	£123.49	Very High	12	9	16	305	196	109	35.7%	55.9%
4	Weightlifting	£4.70	Medium	0	1	0	13	9	4	30.8%	2.1%
5	Football	£0.00	Very High	0	0	0	63	45	18	28.6%	9.2%
6	Taekwondo	£25.51	Very High	2	3	4	14	10	4	28.6%	2.1%
7	Table Tennis	£3.75	High	0	0	0	9	7	2	22.2%	1.0%
8	Fencing	£9.83	Medium	0	0	0	16	13	3	18.8%	1.5%
9	Volleyball	£7.65	Very High	0	0	0	28	23	5	17.9%	2.6%
10	Modern Pentathlon	£27.78	Low	3	2	2	14	12	2	14.3%	1.0%
11	Rugby	20.00	Very High	0	1	0	44	39	5	11.4%	2.6%
12	Tennis	£0.00	High	2	1	0	20	18	2	10.0%	1.0%
13	Gymnastics	£57.83	Very High	3	3	9	56	52	4	7.1%	2.1%
14	Judo	£36.38	Very High	0	2	3	29	27	2	6.9%	1.0%
15	Cycling	£117.01	High	31	16	11	88	86	2	2.3%	1.0%
16	Aquatics	£138.22	Very High	9	13	11	228	226	2	0.9%	1.0%
17	Rowing	£130.81	Low	12	10	7	163	162	1	0.6%	0.5%
18	Sport Climbing	£0.78	Low	0	0	0	1	1	0	0.0%	0.0%
19	Wrestling	£3.56	Very High	0	0	0	2	2	0	0.0%	0.0%
20	Golf	20.00	Medium	1	0	0	8	8	0	0.0%	0.0%
21	Archery	£12.12	Low	0	0	1	15	15	0	0.0%	0.0%
22	Triathlon	£28.93	Low	3	3	2	24	24	0	0.0%	0.0%
23	Shooting	£18.88	Low	5	2	3	24	24	0	0.0%	0.0%
24	Handball	£5.91	Very High	0	0	0	30	30	0	0.0%	0.0%
25	Badminton	£28.62	High	0	1	2	33	33	0	0.0%	0.0%
26	Equestrian	£63.06	Low	8	5	6	40	40	0	0.0%	0.0%
27	Canoeing	£59.21	Low	5	7	6	44	44	0	0.0%	0.0%
28	Sailing	£105.69	Low	15	10	4	59	59	0	0.0%	0.0%
29	Hockey	£53.94	Very High	1	0	2	126	126	0	0.0%	0.0%
n/a	Skateboarding	£0.00	High	0	0	1	2	1	1	50%	0.5%
	Sub total	£1,116		120	94	95	1561	1366	195	12.5%	
NID	Ckatabaaydina baa	1 1 10	AILL I I	and the second of	and the state and the Total	and the land	N 4 11 50	7/ DALAE	- D		

NB Skateboarding has only had 2 Athletes in 1 games so has not been listed No.1 with 50% BAME Representation


# #1 Boxing



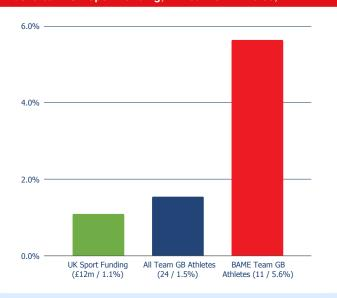
Graph 3: Boxing - UK Sport Funding; All Team GB Athletes; BAME Athletes



#### #2 Basketball



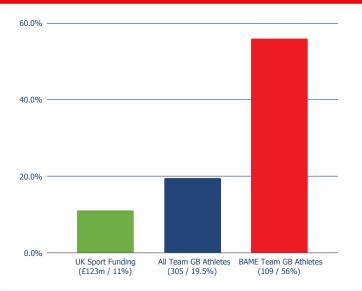
Graph 4: Basketball - UK Sport Funding; All Team GB Athletes; BAME Athletes




#### **#3 Athletics**



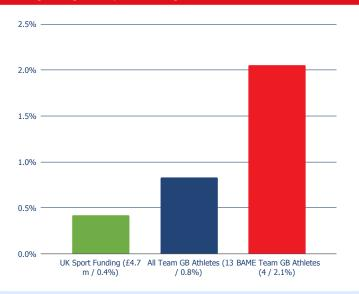
#### Graph 5: Athletics - UK Sport Funding; All Team GB Athletes; BAME Athletes



# #4 Weightlifting



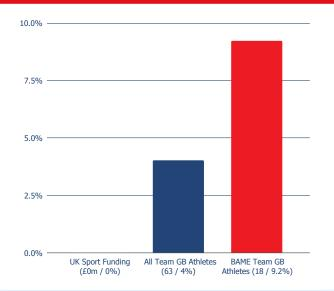
#### Graph 6: Weighlifting - UK Sport Funding; All Team GB Athletes; BAME Athletes




# **#5 Football**

# E0million UK Sport funding 1997 to 2021 London 2012 & Tokyo 2020 63 Athletes 18 (29%) BAME Athletes 9% of Team GB BAME Athletes #5 for Racial Equality Potential for Social Impact: Very High #Fight4theStreets #LegacyOpportunity4All Youth #Call2Action Phase of the content of the co

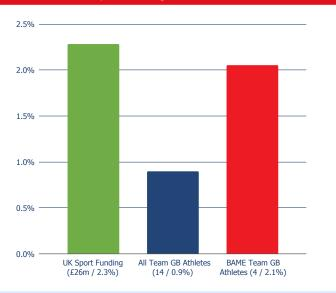
#### Graph 7: Football - UK Sport Funding; All Team GB Athletes; BAME Athletes




# #6 Taekwondo



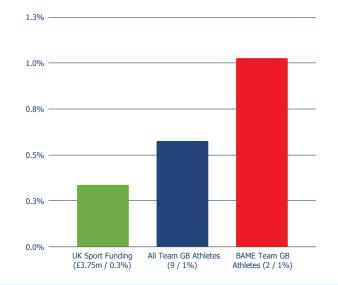
Graph 8: Table Tennis - UK Sport Funding; All Team GB Athletes; BAME Athletes



# **#7 Table Tennis**



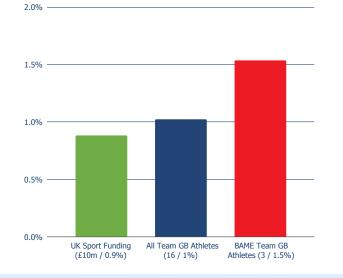
#### Graph 9: Table Tennis - UK Sport Funding; All Team GB Athletes; BAME Athletes



# **#8 Fencing**



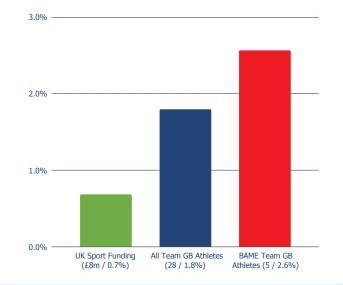
Graph 10: Fencing - UK Sport Funding; All Team GB Athletes; BAME Athletes




# #9 Volleyball

# E7.65 million UK Sport funding 2009 to 2012 28 Athletes 5 (19%) BAME Athletes 3% of Team GB BAME Athletes for Sydney 2000 to Tokyo 2020 #9 for Racial Equality Potential for Social Impact: Very High #Fight4theStreets #LegacyOpportunity4All Youth #Call2Action Charter

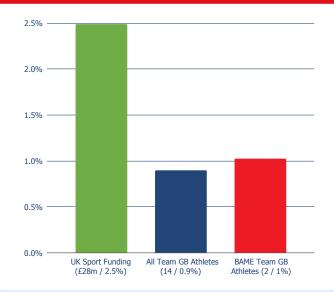
Graph 3: Boxing - UK Sport Funding; All Team GB Athletes; BAME Athletes



# **#10 Modern Pentathlon**



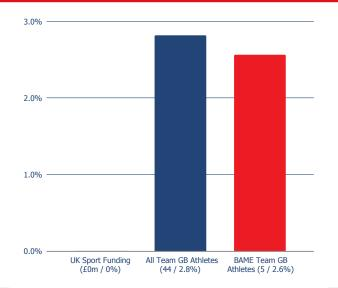
Graph 3: Basketball - UK Sport Funding; All Team GB Athletes; BAME Athletes




# #11 Rugby 7's



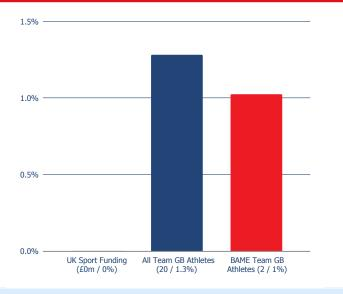
#### Graph 13: Rugby 7's - UK Sport Funding; All Team GB Athletes; BAME Athletes



#### **#12 Tennis**



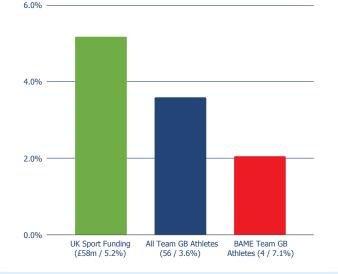
#### Graph 14: Tennis - UK Sport Funding; All Team GB Athletes; BAME Athletes




# **#13 Gymnastics**

# £58million UK Sport funding 1997 to 2021 Sydney 2000 to Tokyo 2020 46 Athletes 4 (7%) BAME Athletes 2% of Team GB BAME Athletes #13 for Racial Equality **TEAM GB MEN'S ARTISTIC TEAM** <del>999</del> Potential for Social Impact: **Very High** Fight4theStreets \_egacyOpportunity4All **Youth** charter

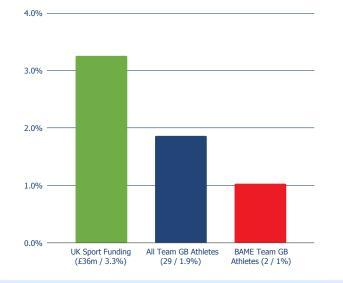
Graph 15: Gymnastics - UK Sport Funding; All Team GB Athletes; BAME Athletes



# #14 Judo



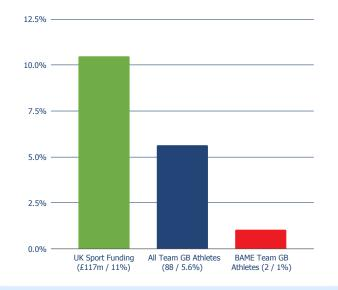
#### Graph 16: Judo - UK Sport Funding; All Team GB Athletes; BAME Athletes



# **#15 Cycling**



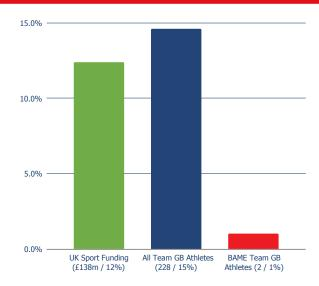
Graph 17: Cycling - UK Sport Funding; All Team GB Athletes; BAME Athletes



# **#16 Aquatics**



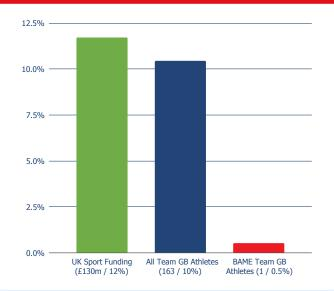
Graph 18: Aquatics - UK Sport Funding; All Team GB Athletes; BAME Athletes



# **#17 Rowing**



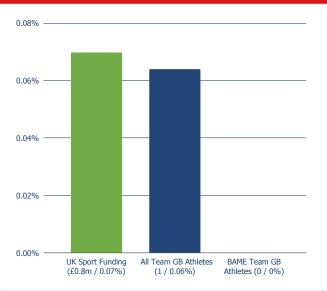
Graph 19: Rowing - UK Sport Funding; All Team GB Athletes; BAME Athletes



# **#18 Sport Climbing**




Graph 20: Sport Climbing - UK Sport Funding; All Team GB Athletes; BAME Athletes

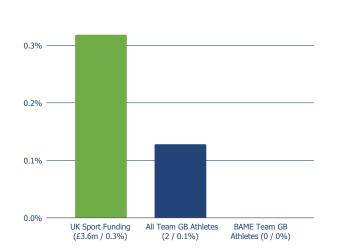


0.4%


# **#19 Wrestling**



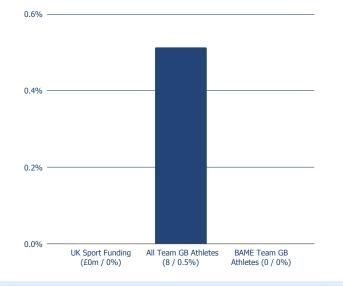
#### Graph 21: Wrestling - UK Sport Funding; All Team GB Athletes; BAME Athletes



# **#20 Golf**



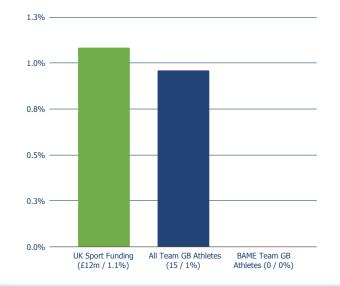
#### Graph 22: Golf - UK Sport Funding; All Team GB Athletes; BAME Athletes




# **#21 Archery**



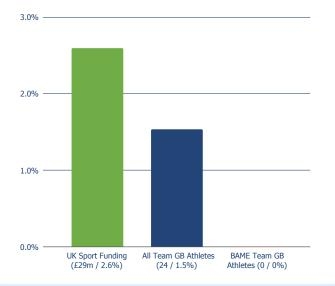
Graph 23: Archery - UK Sport Funding; All Team GB Athletes; BAME Athletes




# **#22 Triathlon**



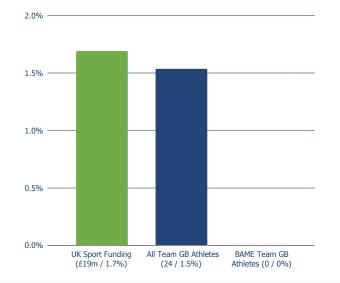
Graph 24: Triathlon - UK Sport Funding; All Team GB Athletes; BAME Athletes




# **#23 Shooting**



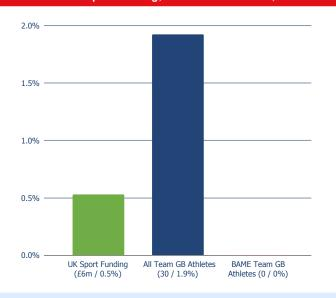
Graph 25: Shooting - UK Sport Funding; All Team GB Athletes; BAME Athletes



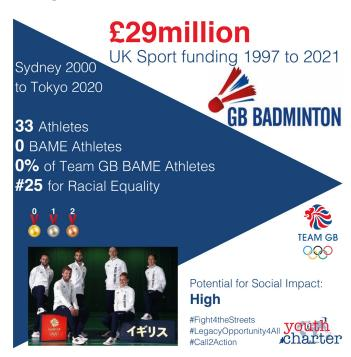
#### #24 Handball



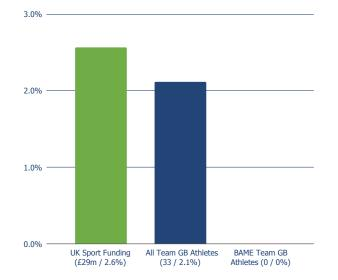
Graph 26: Handball - UK Sport Funding; All Team GB Athletes; BAME Athletes



#### #25 Badminton



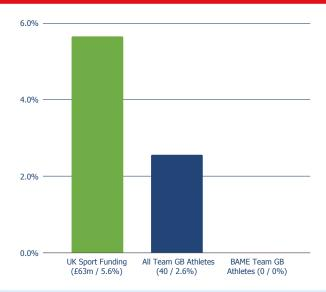
Graph 27: Badminton - UK Sport Funding; All Team GB Athletes; BAME Athletes




# **#26 Equestrian**



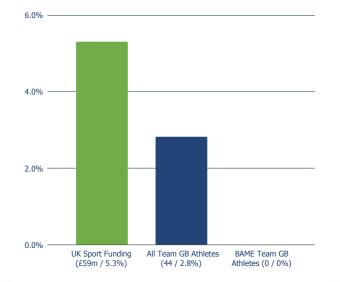
Graph 3: Equestrian - UK Sport Funding; All Team GB Athletes; BAME Athletes




# **#27 Canoeing**



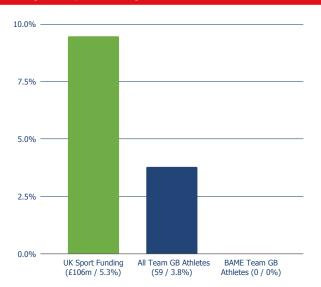
Graph 29: Canoeing - UK Sport Funding; All Team GB Athletes; BAME Athletes




# #28 Sailing



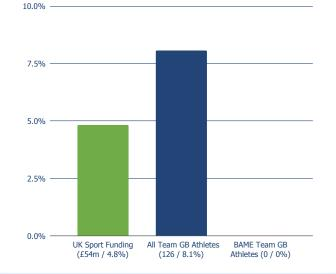
Graph 20: Sailing - UK Sport Funding; All Team GB Athletes; BAME Athletes



# #29 Hockey



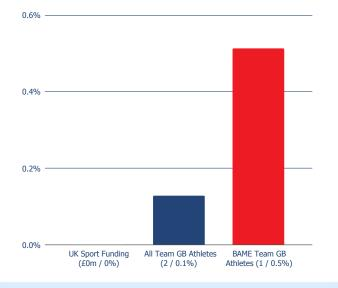
Graph 31: Hockey - UK Sport Funding; All Team GB Athletes; BAME Athletes



# **#N/A Skateboarding**



Graph 32: Skateboarding - UK Sport Funding; All Team GB Athletes; BAME Athletes



#### WHAT WE DO...

The Youth Charter tackles educational non-attainment, health inequality, anti social behaviour and the negative effects of crime, drugs, gang related activity and racism by applying the ethics of sporting and artistic excellence. These can then be translated to provide social and economic benefits of citizenship, rights, responsibilities, with improved education, health, social & civil order, environment, vocation, training, employment and enterprise opportunities for all.

The Youth Charter adopts a multi-faceted approach to achieving its objectives, often by forging partnerships with a wide range of public and private sector agencies – engaging, motivating and inspiring achievable and sustainable benefits.

#### WHAT PEOPLE SAY ABOUT US...

"I have had the unique perspective to witness the work of the Youth Charter within its birth, development and coming of age. I was to witness the Youth Charters' growth and impact in the UK and in South Africa. One of the highlights of the many Youth Charter programme initiatives was the "Spirit of the Streets Tour of South Africa", which followed Manchester's highly successful 2002 Commonwealth Games. I had the privilege of hosting the Tour Group with fellow IOC Honorary Member, Dame Mary Glen Haig and witness the development and growth of young people who had been exposed to travel and the social and cultural diversity of the new South Africa."

Sam Ramsamy, IOC Executive Member

"I first became involved with Youth Charter as a teenager because I felt passionately that everyone should have a chance in sport like I had, regardless of their background. The charity has gone global, using sport as a bridge to bring even the most socially-challenged youngsters back onto a positive path."

Dame Sarah Storey DBE, Team GB record Paralympic Medal Winner

# YOUTH CHARTER: VISION AND MISSION...

Sport, culture, art and digital technology - social and human development for life Mission

**Vision** Youth and communities engaged, equipped and empowered to contribute to a 21st Century Global Society for All.

To invest in the potential of our 21st Century Global Citizens. **Opportunity** 

**Objectives** Engage, equip and empower young people and communities to maximise their social and cultural integration and active participation.

**Values** Positive happiness and fulfilment through active human and social engagement

• Positive mental and physical fitness for all

• Commitment to excellence and collaboration for all young people and communities

• Dignity, honesty, integrity and respect of self in all that we do

1. EDUCATION - attendance, attainment and performance Legacy

Development 2. **HEALTH** - physical activity, wellbeing and active lifestyle Goals

3. CITIZENSHIP - civic rights, responsibilities and youth justice

**4. ENVIRONMENT** - community cohesion, quality of life and access to facilities

5. COLLEGE, UNIVERSITY, EMPLOYMENT AND ENTREPRENEURSHIP - skills training, internships and apprenticeships

# **Our Philosophy**

"Sport is an order of chivalry, a code of ethics and aesthetics, recruiting its members from all classes and all peoples. Sport is a truce, in an era of antagonisms and conflicts, it is the respite of the Gods in which fair competition ends in respect and friendship (Olympism). Sport is education, the truest form of education, that of character. Sport is culture because it enhances life and, most importantly, does so for those who usually have the least opportunity to feast on it."

#### Rene Maheu

Former Director of UNESCO

#### **Our Vision**

"Vision without action is a dream. Action without vision is merely passing time. Vision with action can change the world..."

#### **Nelson Mandela**



# **Sporting Ambassadors...**

Over the past 28 years, the Youth Charter message has been inspired through teams and sporting ambassadors who have signed the Youth Charter Scroll in support of its work. These include:

Marcus Adam Neil Adams MBE Sir Ben Ainslie CBE Kriss Akabusi MBE Carlos Alberto Torres\* Claire Allan Rob Andrew MBE Lord Jeffrey Archer Ossie Ardiles Mike Atherton OBE Chris Baileu MBE Jeremy Bates Jamie Baulch Bill Beaumont CBE Jack Beaumont Franz Beckenbauer David Beckham OBE Paul Bennett MBE Louise Bloor Chris Boardman MBE

Lorna Boothe Toby Box Julia Bracewell OBE Abbie Brown Daniel Brown MBE Nicky Butt

Kevin Cadle Darren Campbell MBE Pat Cash

Ben Challenger Sir Bobby Charlton CBE Linford Christie OBE Gill Clarke MBE\* Joe Clarke MBE David Coleman OBE\* Gary Connolly Kirstina Cook

Sir Henry Cooper MBE\*

Antony Cotterill Lord Cowdrey\* Kadeena Cox MBE John Crawley Mark Croasdale Vanessa Daobry **David Davies OBE** Sharon Davies MBE Anita L. DeFrantz Rob Denmark Lisa Dermott **Emily Diamond** Anne Dickins MBE Karen Dixon Sandra Douglas Tony Dobbin Tony Doyle MBE Adam Duggleby MBE Paula Dunn MBE Richard Dunwoody MBE Scott Durant MBE Tracy Edwards MBE Farokh Engineer Mike England MBE Chris Eubank Nicola Fairbrother

Sir Nick Faldo MBE

Richard Fox MBE

Ryan Giggs OBE

Janice Francis

Eugene Gilkes

Phil de Glanville

Helen Glover MBE

**Duncan Goodvear MBE** 

Dame Katherine Grainger DBE

Sir Alex Ferguson CBE

John Fashnu

Will Fletcher

Frances Houghton Robert Howely Norman Hunter Paul Ince Stewart Innes Colin Jackson CBE Simon Jackson MBE David Johnson Michael Johnson Jade Jones MBF Jasmine Joyce Mary King MBE Jürgen Klinsman Sir Robin Knox Johnston CBE RD and bar Sir Eddie Kulukundis OBE Sonia Lawrence Jason Lee Rob Lee Zoe Lee Denis Lewis OBE Lennox Lewis CM. OBE Sir Clive Lloyd CBE Lisa Lomas Helen Lonsdale

Devon Malcolm

Jodie Grinham

Angus Groom

**Gary Hardings** 

**Eddie Hemmings** 

Tim Henman CBE

Philip Hindes MBE

Kate Hoey former MP

Dame Kelly Holmes DBE

Jane Hall

Sally Gunnell OBE DL

Susan Hampshire OBE

Dame Mary Glen Haig DBE\*

Gary Mason\* Kelly Massey Ally McCoist MBE Mark McCov John McEnroe Mike McFarlane OBE Barry McGuigan MBE Katy Mclean MBE Steve McMahon Mick McManus\* Diane Modahl MBE Adrian Moorhouse MBE Nathan Morgan Dewi Morris Lutalo Muhammad Fiona Murtagh Tania Nadarajah Prince Naseem Hamed Garv Neville Phil Neville Martin Offiah MBE Wayne Otto OBE John Parrot MBE Alan Pascoe MBE Lenny Paul Stuart Pearce MBE Dame Mary Peters CH, DBE Terry Phelan Asha Philip Liam Phillips Dave Phillips Dave Phillipson Karen Pickering MBE Sir Matthew Pinsent CBE

Annika Reeder Sir Craig Reedie CBE Cyrille Regis MBE Peter Reid Sir Dave Richards Ellie Robinson MBE Mark Rowland Joanna Rowsell-Shand MBE Louis Saha Tessa Sanderson CBE Jazmin Sawyers **Emily Scott** Greg Searle MBE Jon Searle MBE Teddy Sheringham MBE Ellie Simmonds OBE Judy Simpson OBE Lvnn Simpson Jane Sixsmith MBE Nick Skelton OBE Callum Skinner Phyllis Smith Sarah Springman CBE **FREna** Ian Stark OBE Ray Stevens Athole Still Dame Sarah Storey DBE Mike Summerbee Polly Swann Iwan Thomas MBE Neil Thomas MBF Baroness Tani Grey-Thompson DBE Victoria Thornley Dennis Tueart

Terry Venables

Derek Redmond

Bianca Walkden Daniel Wallace Danielle Waterman Maurice Watkins CBE Lee Westwood OBE Fatima Whitbread MBE Richard Whitehead MBE Laurence Whiteley MBE Max Whitlock MBE David Wilkie MBE James Williams Melanie Wilson Amy Wilson-Hardy Paul Zetter CBE **Dutch Soccer Squad England Rugby Squad England Soccer Squad** Squad

Ghanaian Under 17 Soccer South African Soccer Squad South African Rugby Squad Lancashire County Cricket Club Manchester United Football Club

Ambassador's honours correct at date of publishing.

Other international signatories available on request

\*Deceased



**UK Registered Charity** 11911785 **United Nations Accredited** Non Governmental Organisation Address

Youth Charter Dame Mary Glen Haig Office of Sport for Development and Peace London Stadium Learning . London Stadium . Queen Elizabeth Olympic Park. London. E20 2ST . UK

Sir Steven Redgrave CBE

Nicky Piper MBE

Michel Platini

Paul Reanev

Website **Email** 

**Telephone** +44 (0)7904 339 935 www.youthcharter.org youthcharter@btinternet.com